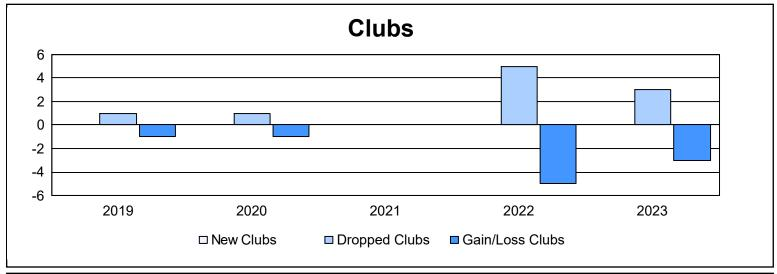
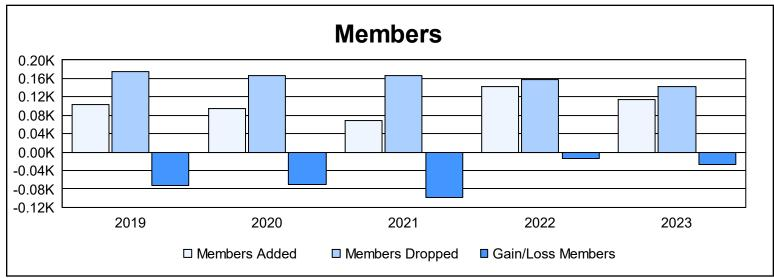
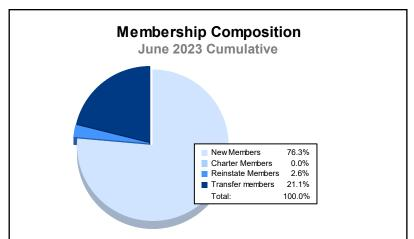
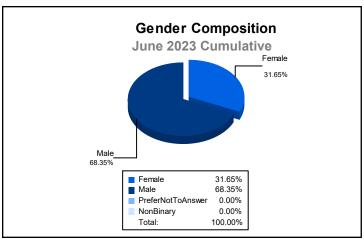
District 105SE As of June 2023 Cumulative

Year	New Clubs	Dropped Clubs	Gain/ Loss Clubs	New Members	Charter Members	Reinstate Members	Transfer Members	Total Member Added	Total Members Dropped	Gain/ Loss Members
2018-2019	0	1	-1	89	3	4	7	103	176	-73
2019-2020	0	1	-1	82	1	6	6	95	166	-71
2020-2021	0	0	0	48	1	3	16	68	166	-98
2021-2022	0	5	-5	120	1	4	18	143	158	-15
2022-2023	0	3	-3	87	0	3	24	114	142	-28
Average	0	2	-2	85	1	4	14	105	162	-57









MBR0065 Page 2 of 2 9/8/2023 4:12:24PM